CENTURION AMBULANT PAN



P Trap: L06723











N.B: All Britex disabled and ambulant toilet pans are supplied with our Vandal Resistant Closed Front Toilet Seat (black colour unless otherwise specified) to comply with AS1428 Disability Code.



- · WELS and WaterMark certified
- AS1428 compliant, ambulant toilets
- · Available with S or P trap
- · Concealed fixings
- · Unique blockage resistant trap
- · Safety radius front edges
- · Left and right access panels

- Free of ligature points
- Option for permanently sealed access panels (maximu Suits detention facilities and public amenities



The BRITEX Centurion Ambulant Toilet Pan is fully shrouded and manufactured from heavy gauge grade 304 satin S.S. making it easy to clean and providing optimal strength. It is designed to conform to Australian Standard, Design for Access and Mobility - AS1428, with respect to ambulant users. Incorporating radius edges for added safety, a pressed internal bowl and unique trap design, the Centurion Ambulant pan is extremely water efficient (4.5/3 litre) and much less susceptible to costly blockages in public amenities. Access panels come standard on both sides of the pan for easy installation and a toilet seat can be fitted if required. WaterMark and WELS certified as required by plumbing regulations and government legislation.



BRITEX S.S. Centurion Ambulant Toilet Pan - 4* WELS rating and WaterMark certified. S/P Trap, 14mm safety radius front edge, fully shrouded to rear wall and 2 x access panels. Supplied complete with toilet seat; code XXXX. AS 1428 compliant - Product Code PCAMX

*RED TEXT may denote a variable where one option only is to be selected, a nominal dimension that needs to be specified, or an optional feature that can be removed if not required. Please refer to the back of this page for additional specification details and options.

VISIT BRITEX.COM.AU TO DOWNLOAD BIM FILES, CAD DRAWINGS AND THE MOST CURRENT PRODUCT LITERATURE



MELBOURNE

16 Northumberland Drv Taren Point NSW 2229 t (02) 9531 2100 f (02) 9531 2800 Britex Place, Mirra Crt Bundoora VIC 3083 t (03) 9466 9000 f (03) 9466 9011

SYDNEY PERTH

Unit 1/8 Principal Link Malaga WA 6090 t (08) 9249 5464

BRISBANE 19 Manilla St East Brisbane QLD 4169 t (07) 3363 2400 f (07) 3363 2444

ADELAIDE

CENTURION AMBULANT PAN

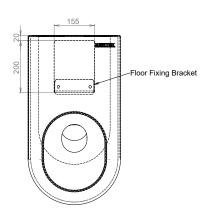
PRODUCT CODE



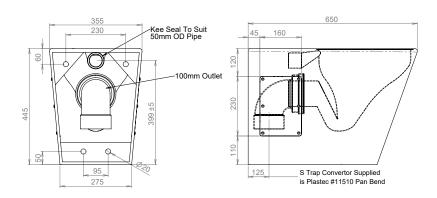
MAXIMUM SECURITY MODEL AVAILABLE

Add '-MS' to the end of the above product codes to specify a maximum security, rear access only model supplied with permanently sealed side access panels.

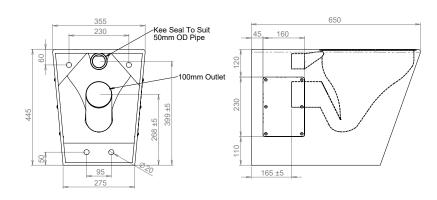
Suggested Toilet Seat Options: (see Toilet Seats: 2.18 for complete range of options) SVRC-B Vandal Resistant Closed Front Toilet Seat - BLACK Vandal Resistant Closed Front Toilet Seat - WHITE SVRC-N Vandal Resistant Closed Front Toilet Seat - NAVY



MODEL PCAMS / PCAMP Plan



MODEL PCAMS Side and Rear Elevation



MODEL PCAMP Side and Rear Elevation

When specifying this product please include:

- Product Name and Code
- Product Dimensions



- Toilet Seat see p 2.18
- Backrest as required by AS1428 see p 2.19
- S or P trap configurations
- Top entry to suit wall mount cistern
- Britex Cistern see Flushing Section:3
- Permanently sealed access panels for maximum security projects
- · Custom material thickness consult BRITEX

VISIT BRITEX.COM.AU TO DOWNLOAD BIM FILES, CAD DRAWINGS AND THE MOST CURRENT PRODUCT LITERATURE

Last Revised 2020



specifying

guide

