

ARCHIE DOOR & DRAWER - WALL HUNG VANITY



SPECIFICATIONS				
Recommended Use	Domestic, Hotel and Commercial			
Vanity Top & Splashback Material	Cherry Pie Solid Surface (40mm) or Friday™ Hybrid Quartz (40mm) or Caesarstone® (40mm).			
	Basin sold separately.			
	For more information please refer to the Colour Finish and Material Varitions Document.			
Vanity Unit Material	MDF MR E0 (Medium Density Fibreboard, Moisture Resistant, Rated Emission Level E0)			
Vanity Colour Variations	Ultra White Matte			
	Coastal Oak Woodmatt			
	Topiary Smooth			
	Estella Oak Woodmatt			
	For more information please refer to the Colour Finish and Material Varitions Document.			
Interior Finish	Graphite Grey			
Tap Hole Availability	0, 1 or 3 Tap Holes (pending basin selection)			
Waste	Chrome Universal Plug & Waste 40mm Outlet (included			
Fixing	Bolted/Screwed to the wall by a licensed tradesperson- Fixings not included.			
Drawers/Inclusions	Hettich AvanTech YOU drawers in anthracite.			
Options	Aria handles available in <i>Brushed Brass, Matte White,</i> Brushed Nickel and Matte Black.			



Colour Options









Matte

Coastal Oak Woodmatt

Smooth

Estella Oak Woodmatt

Aria Handles









Matte White

Matte Black

To see the complete ADP X A&L range go to www.reece.com.au/bathrooms

STANDARD SIZES	1350mm	1350mm	1800mm	1800mm
Width (mm)	1350	1350	1800	1800
Depth (mm)	500	500	500	500
Wall Hung Height (mm)	700	700	700	700
Number of Drawers	4	2	4	4
Number of Doors	1	2	2	2
Basin Configurations	Centre	Double	Centre	Double

Disclaimer: Products in this specification manual must by regulation be installed by licensed and registered trade people. The manufacturer/distributor reserves the right to vary specifications or delete models from their range without prior notification. Dimensions are nominal measurements only. Dimensions and set-outs listed are correct at time of publication however the manufacturer/distributor takes no responsibility for printing errors.

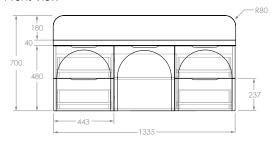




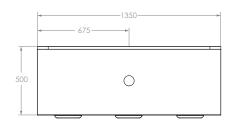
ARCHIE DOOR & DRAWER - WALL HUNG VANITY

1350 Centre

Front View

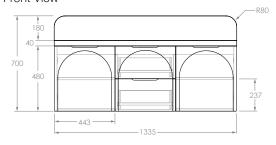


Top View

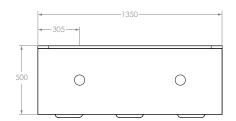


1350mm Double

Front View

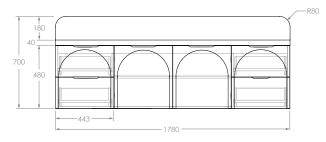


Top View

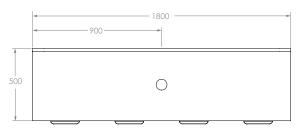


1800mm Centre

Front View

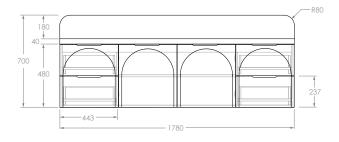


Top View



1800mm Double

Front View



Top View

