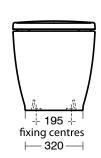
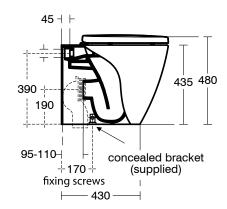
ARMITAGE SHANKS PORTMAN21 XL BACK TO WALL PAN

355 590





Dimensions are nominal measurements only.

455

SPECIFICATIONS	
Recommended Use	Domestic, Hotel and Commercial
Material	Pan: Vitreous China
	Seat: Urea
Colour	Pan: White
	Seat: White
Weight	Pan: 42kg
Rim Configuration	Rimless
Bowl Configuration	P Trap
	(Converts to S using plastic S-bend provided)
Set Out	P Trap: 190mm,
	S Trap: 95mm - 110mm
Pan Fixing	Screwed to floor using brackets (supplied) and bedded with sealant



To see the complete Armi TAge Sh Ank S range go to www.reece.com.au/bathrooms

CLEANING RECOMMENDATIONS

We recommend the use of soapy water or approved cleaners.

This product should not be cleaned with abrasive materials.

Damage caused by any improper treatment is not covered by the product warranty. Refer to Warranty Conditions.



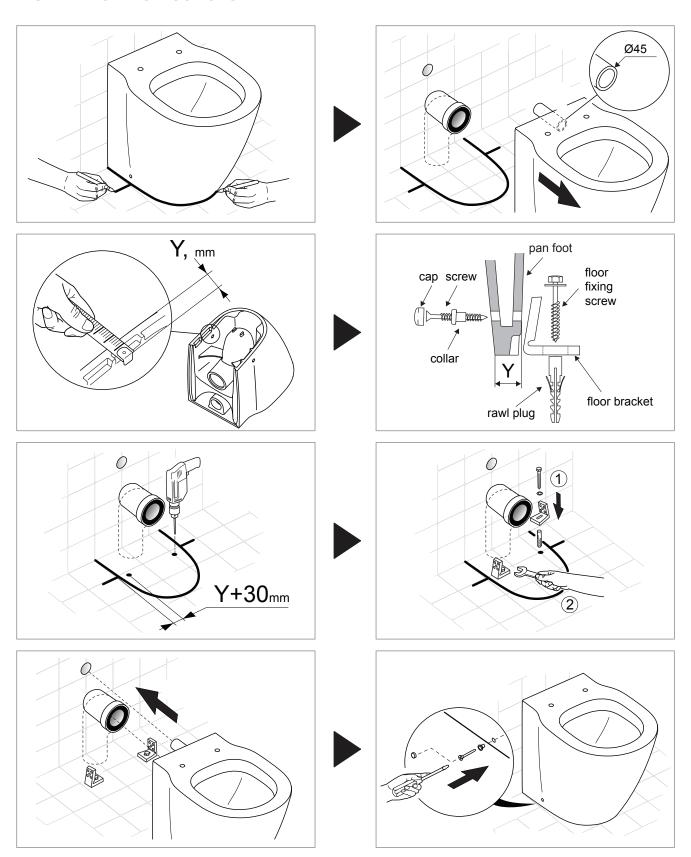






ARMITAGE SHANKS PORTMAN21 XL BACK TO WALL PAN

INSTALLATION INSTRUCTIONS



The installation of the toilet suite shall be in accordance with AS/NZS 3500

