
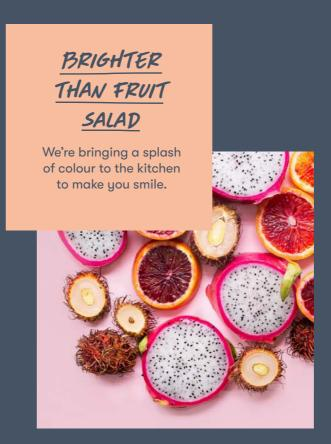
memo



#### memo

# The ingredients for a happy kitchen

Memos are all about sharing the important stuff. Simple. Helpful. Honest. And that's what our products are all about. Just beautiful quality and clever little touches that bring joy to the simple moments in the kitchen. Like mixers so magical they turn themselves on for you and sinks so striking they'll make you want to do the dishes. Memo brings you products so unique, they have their own personalities.









# MEET THE FAMILY


That's right, we love our products so much, we actually named them like our own kids. They're all unique in their own way. So after months of designing and refining please meet Sia, Zenna, Hugo, Harper, Freya and Isla.

HEY I'M

Sia

I'm the sensible one. Not as touchy as the others.





HI I'M Zenna

I'm the golden child. Confident and good looking.



HEY THERE I'M

## Freya

I'm the strong one. My bold look never goes out of style.




G'DAY I'M Isla

HOWDY I'M

Hugo

I'm the easy going one. I'll just fit in with whatever you're doing.

> I love the outdoors. A bit of sea salt and dirt has never



Harper

It's nice to make your acquaintance. I'm a lover of the classics.



# Sia

# JUST LIKE MAGIC

Performing magic with the wave of a hand, Sia is the perfect kitchen assistant. The beautiful lines of this mixer hide intelligent built-in sensors that can activate with 100% hands-free operation. All this makes multitasking in the kitchen a breeze and creates a cleaner, germ-free environment.











# **Sensor Taps**

Combining elegant lines with touchless technology, the Sia sensor tap range improves convenience and hygiene in the kitchen.









Available in polished chrome, brushed chrome, brushed brass and matte black finishes

LED light indicates hands-free activation

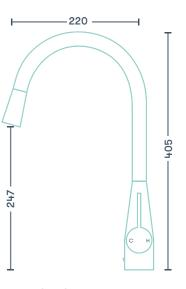
Run time adjustable at installation – maximum of two minutes

Warm or cold water activation can be set at installation

Simple plug-n-play installation

Cold or tempered water in hands-free mode 360° Swivel spout

WELS 4 Star, 6.5 litres per minute



Sia Sensor Tap



Sia Sensor Tap Polished Chrome



Sia Sensor Tap Brushed Chrome



Sia Sensor Tap Brushed Brass



Sia Sensor Tap Matte Black

# The right one for you

SINKS MADE SIMPLE

# Step 1 How many bowls do you need?




#### **One Bowl**

If space is at a premium or you'd just like to maximise your bench space, one bowl could be the ideal option.



#### **Two Bowls**

Suited to family homes with plenty of dishes and food prep, you can't beat a double sink.



#### 1 34 Bowls

Big on practicality with similar functionality to a double bowl sink but with a smaller footprint.

## Step 2 Need a drainer or taphole?



#### Drainer

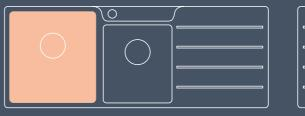
A drainer is handy for stacking wet dishes to dry after washing.

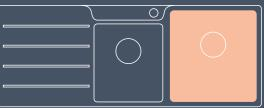


#### **Taphole**

If you want your mixer mounted in your sink, you'll need a taphole built in.
Alternatively, choose one without a taphole if you want to mount your mixer into your benchtop or on the wall.

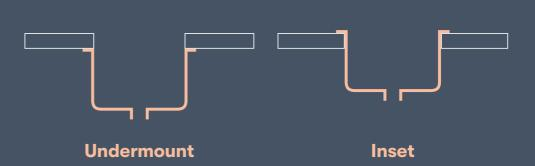
# Step 3 Are you a lefty or a righty?





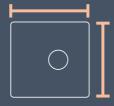
Think about your sink layout in relation to other appliances in your kitchen as well as your washing and drying process. Wash on the left and dry on the right, or the other way around?

## Step 4 Undermount or inset?



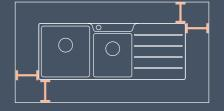
Most sinks are either designed to be undermount or inset into the benchtop. Memo sinks, on the other hand, can be installed either way for added versatility. This makes choosing the right one a little easier.

# **Step 5** What's the best fit?



#### **Dimensions**

You want a sink, that is not only proportional to your kitchen but also caters to all the items you need to wash, such as oven trays and large pots and pans.



#### **Cabinet Size**

It might go without saying but make sure the width of your sink bowls are within the internal dimensions of your cabinet underneath.



#### **Think Deep**

Deeper sinks allow you to wash larger dishes but will take up more internal cabinet space underneath. Decide which is more important to you.





#### Zenna

# **Single Bowl**

The Zenna Single Sink brings you thoroughly modern design in a compact footprint.







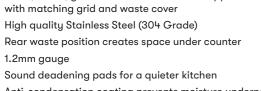


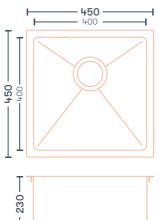
Available in brass, nickel, stainless steel, gunmetal and bronze finishes

Can be installed inset or undermount

Brass, nickel, gunmetal and bronze sinks supplied

Anti-condensation coating prevents moisture underneath





#### Single No Taphole

450mm x 450mm 2402721, 2402724, 2402886, 2402888, 9512421



Zenna Single Brass



Zenna Single Nickel



Zenna Single Stainless Steel



Zenna Single Gunmetal



Zenna Single **Bronze** 

#### Zenna

# 1 3/4 Bowl

When you want the convenience of two sinks but you're tight on space, the  $1 \frac{3}{4}$  is ideal.









Available in brass, nickel, stainless steel, gunmetal and bronze finishes

Can be installed inset or undermount

Brass, nickel, gunmetal and bronze sinks supplied with matching grids and waste covers

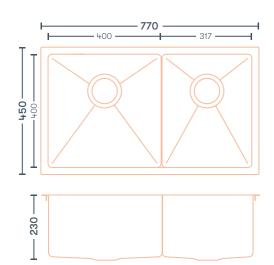
High quality Stainless Steel (304 Grade)

Rear waste position creates space under counter

1.2mm gauge

Sound deadening pads for a quieter kitchen

Anti-condensation coating prevents moisture underneath



#### 1 3/4 **No Taphole**

#### 770mm x 450mm

2402722, 2402725, 2402887, 2402889, 9512422



Zenna 1 ¾ Brass



Zenna 1 34 Nickel



Zenna 1 ¾ Stainless Steel



Zenna 1 ¾ Gunmetal



Zenna 1 ¾ Bronze

#### Memo **Accessories** Wire Basket Removable Small Large Mini Roller Hugo Drainer Scrap Chopping Chopping Basket Mat Colander Drainer Tray Waste Bas-Board Board Tray Compatibility Zenna Single Zenna 1 ¾ Zenna Double **Finishes** Wood Wood



#### Zenna

# **Double Bowl**

Two sinks mean double the convenience when prepping or washing up.











Can be installed inset or undermount

Brass, nickel, gunmetal and bronze sinks supplied with matching grids and waste covers

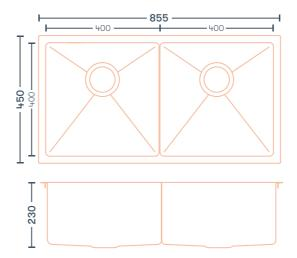
High quality Stainless Steel (304 Grade)

Rear waste position creates space under counter

1.2mm gauge

Sound deadening pads for a quieter kitchen

Anti-condensation coating prevents moisture underneath



#### **Double** No Taphole

855mm x 450mm 9512423, 9511852, 2402723, 9511853, 9511854



Zenna Double Brass



Zenna Double Nickel



Zenna Double Stainless Steel



Zenna Double Gunmetal



Zenna Double Bronze

#### Zenna

# Single, 1 3/4 and Double Bowl with Drainer

Make the most of your space with a combined sink and drainer in one.

Available in stainless steel Reversible design

Can be installed inset or undermount

High quality Stainless Steel (304 Grade) Centre waste position

1.2mm gauge

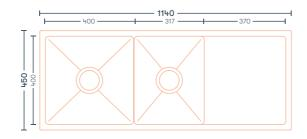
9 - 9 -

Sound deadening pads for a quieter kitchen

Anti-condensation coating prevents moisture underneath



Zenna 13/4 Bowl with Drainer

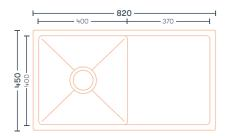


1 ¾ Drainer No Taphole

**1140mm x 450mm** 2403112



Zenna Single Bowl with Drainer

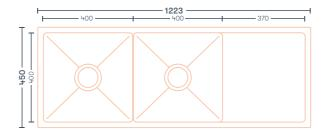


Single Drainer No Taphole

**820mm x 450mm** 2403110



Zenna Double Bowl with Drainer



#### Double Drainer No Taphole

**1223mm x 450mm** 2403111



Memo Accessories									
	Basket Waste	Removable Scrap Waste Bas- ket	Chopping	Large Chopping Board	Wire Basket	Colander	Roller Mat	Hugo Drainer Tray	Drainer Tray
Compatibility									
Zenna Single Drainer	$\checkmark$	$\checkmark$	$\checkmark$	$\checkmark$	$\checkmark$	$\checkmark$	$\checkmark$	×	$\checkmark$
Zenna 1 ¾ Drainer	✓	✓	✓	✓	✓	✓	✓	×	✓
Zenna Double Drainer	✓	✓	✓	✓	✓	✓	✓	×	$\checkmark$
Finishes	•••	•	Wood	Wood				•	•







# **Single Bowl**

A compact single bowl design that's ideal for small kitchens, butler's pantries and laundries.



High quality Stainless Steel (304 Grade)

Can be installed inset or undermount

Rear waste position creates space under counter

1.2mm gauge

Sound deadening pads for a quieter kitchen

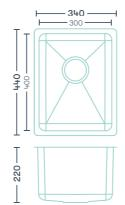
Anti-condensation coating prevents moisture underneath

CLEANER
DESIGN

Curved inner radius
allows for faster and
easier cleaning.



Hugo Single Compact No Taphole

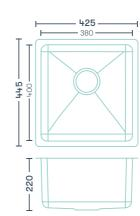


Single Compact No Taphole

**440mm x 340mm** 2402708



Hugo Single No Taphole

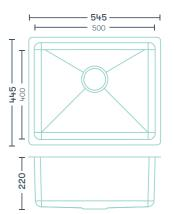


Single No Taphole

**445mm x 425mm** 2402704



Hugo Single Extended No Taphole

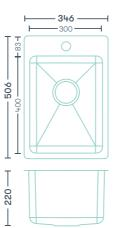


Single Extended No Taphole

**545mm x 445mm** 2402705



Hugo Single Compact 1 Taphole

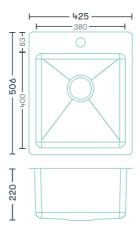


Single Compact 1 Taphole

**506mm x 346mm** 2402710



Hugo Single 1 Taphole

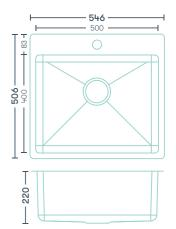


Single 1 Taphole 425mm x 506mm

2407116



Hugo Single Extended 1 Taphole



Single Extended 1 Taphole

21

**546mm x 506mm** 2402709



## Hugo

# Double, 1 3/4 and Mega Bowl

High quality stainless steel delivers long-life durability.

Hugo Double, 1¾ and Mega Bowl options deliver practical, no fuss design.



High quality Stainless Steel (304 Grade)

Can be installed inset or undermount
Rear waste position creates space under counter

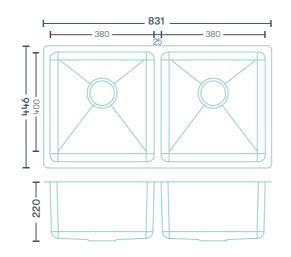
1.2mm gauge

Sound deadening pads for a quieter kitchen

Anti-condensation coating prevents moisture underneath



Hugo Double Bowl

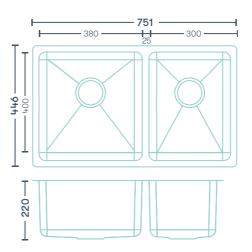


Double No Taphole

**831mm x 446mm** 2402706



Hugo 13/4 Bowl

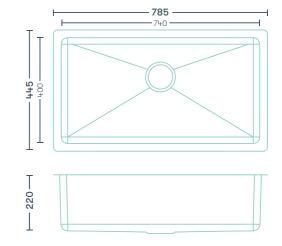


1 ¾ No Taphole

**751mm x 446mm** 2402707



Hugo Mega Bowl No Taphole



Mega Bowl No Taphole

**785mm x 445mm** 2407117

## Hugo

# Single Bowl With Drainer

A sink with drainer offers the best of both worlds for washing and drying your dishes.



High quality Stainless Steel (304 Grade)

Can be installed inset or undermount

Rear waste position creates space under counter

Sound deadening pads for a quieter kitchen

.2mm gauge

Anti-condensation coating prevents moisture underneath

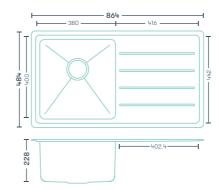
Available with left or right hand bowl







Hugo Single Left Hand Bowl with Drainer No Taphole

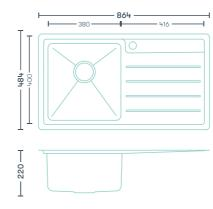


#### Single Drainer LHB No Taphole

**864mm x 484mm** 2403001



Hugo Single Left Hand Bowl with Drainer 1 Taphole

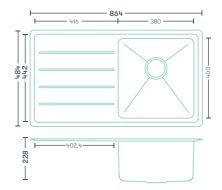


#### Single Drainer LHB 1 Taphole

**864mm x 484mm** 2407118



Hugo Single Right Hand Bowl with Drainer No Taphole

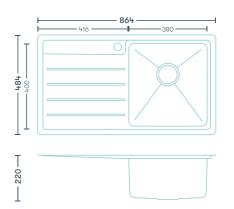


#### Single Drainer RHB No Taphole

**864mm x 484mm** 2403002



Hugo Single Right Hand Bowl with Drainer 1 Taphole



#### Single Drainer RHB 1 Taphole

**864mm x 484mm** 2407119

#### Hugo

# 1 ¾ and Double Bowl With Drainer

Two sinks with drainer offer unlimited versatility for juggling all common kitchen tasks.



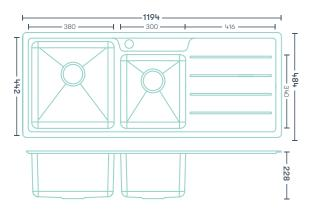
Available with left or right hand bowl
High quality Stainless Steel (304 Grade)
Can be installed inset or undermount
Rear waste position creates space under counter
1.2mm gauge
Sound deadening pads for a quieter kitchen

Anti-condensation coating prevents moisture underneath





Hugo 13/4 Left Hand Bowl with Drainer

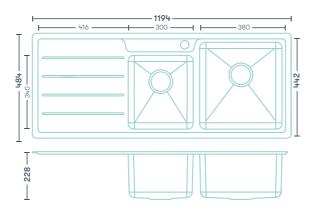


1 ¾ Drainer LHB 1 Taphole

**1194mm x 484mm** 2403005



Hugo 13/4 Right Hand Bowl with Drainer



1 ¾ Drainer RHB 1 Taphole

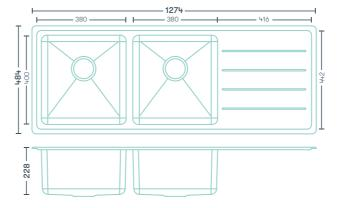
**1194mm x 484mm** 2403006



Hugo Double Left Hand Bowl with Drainer



Hugo Double Right Hand Bowl with Drainer



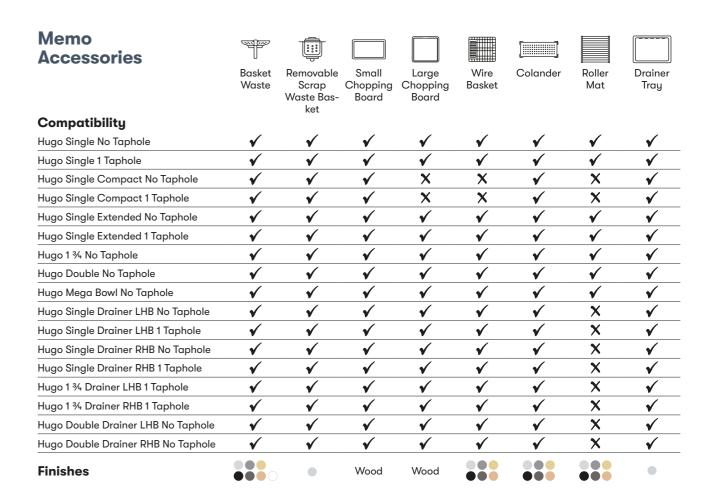
27

#### Double Drainer LHB No Taphole

**1274mm x 484mm** 2403003

#### Double Drainer RHB No Taphole

**1274mm x 484mm** 2403004





# Harper EVERYONE LOVES THE CLASSICS

When you want to make something great, it helps to start with the right ingredients. Harper is born from this idea. We've taken classic design and mixed it with quality materials. We added a pinch of modern ingenuity and the result is wonderfully spectacular.



LET THAT SINK IN



# Harper

# **Single Bowl**

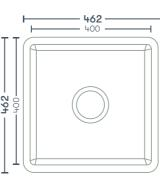
A traditionally inspired single sink to suit a more rustic style of kitchen.



Can be installed inset or undermount Fine fireclay material Centre waste position



Harper Single 460



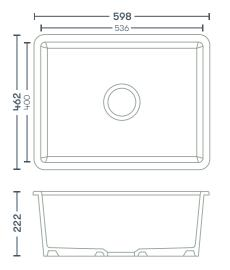




**462mm x 462mm** 2402719



Harper Single 600



Single 600 No Taphole

**598mm x 462mm** 2402720

## Harper

# **Butler Sinks**

A generously proportioned butler sink bringing you the best of farmhouse chic.



Reversible design – can be installed flat or farmhouse front

Available in white and matte black

Butler style installation

Fine fireclay material

Centre waste position



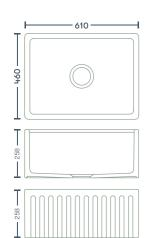
Harper Single Butler 610



Harper Single Butler 760



Harper 1 ¾ Butler



Single Butler 610 No Taphole

#### 610mm x 460mm

White: 2402970 Black: 2403000

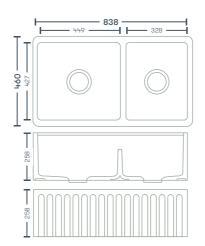
762
H 460
7 528

#### Single Butler 760 No Taphole

762mm x 460mm

White: 2402717

Black: 2402964



#### 1 ¾ Butler No Taphole

#### 838mm x 460mm

White: 2402718 Black: 2402965

#### Memo Accessories

laminate

ACCESSOI IES		<del></del>			4		
	Harper	300 x 370mm	370 x 370mm	510 x 380mm	680x 350mm	Drainer	Colander
	Chopping	Sink Protect	Sink Protect	Sink Protect	Sink Protect	Tray	
	Board	Grid	Grid	Grid	Grid		
Compatibility							
Harper Single 460	×	×	$\checkmark$	×	×	$\checkmark$	$\checkmark$
Harper Single 600	×	×	×	✓	×	✓	✓
Harper Single Butler 610	✓	×	X	√	×	×	X
Harper Single Butler 760	✓	×	×	×	✓	×	×
Harper 1 ¾ Butler	✓	✓	✓	X	×	×	X
Finishes	Compact	•	•	•	•		





Harper Single Butler 760



Harper Single Butler 760 Farmhouse Front

# Freya ALWAYS IN STYLE

Forged from natural elements, Freya is a hard-wearing sink just as strong as she is strikingly beautiful.

We blended quartz and resin to create a material mix that's moody and modern. Freya's the perfect fit for any kitchen with her flexible configurations, installation options — and her bold look never goes out of style.





# **Single Bowl**

Compact in size yet big on style, the Freya single bowl is perfect for small kitchens and butler's pantries.



High quality composite material made from 80% quartz and 20% resin

Available in black and white

Features an elegant finish with a subtle sheen

Scratch, heat, impact, and stain resistant

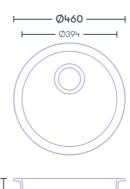
Can be installed inset or undermount

Matching basket waste included maximising the choice of tapware finish

Rear waste position creates space under the counter



Freya Round No Taphole



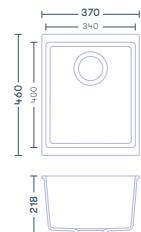


#### Round No Taphole

**460mm x 460mm** White: 2406974 Black: 2411005



Freya Compact Single No Taphole

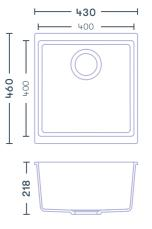


Compact Single No Taphole

**370mm x 460mm** White: 2406970 Black: 2411001



Freya Single No Taphole



Single No Taphole

**430mm x 460mm** White: 2406971 Black: 2411002

# **Extended Bowl**

A luxuriously proportioned sink, ready to handle the demands of the most adventurous cooks.



High quality composite material made from 80% quartz and 20% resin

Available in black and white

Features an elegant finish with a subtle sheen

Scratch, heat, impact, and stain resistant

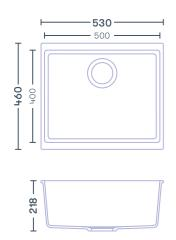
Can be installed inset or undermount

Matching basket waste included maximising the choice of tapware finish

Rear waste position creates space under the counter



Freya Single Extended No Taphole

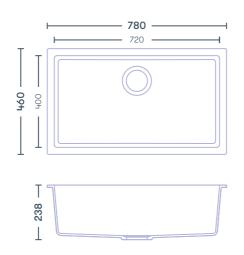


#### Single Extended No Taphole

**530mm x 460mm** White: 2406972 Black: 2411003



Freya Mega Bowl No Taphole



#### Mega Bowl No Taphole

**780mm x 460mm** White: 2406973 Black: 2411004



# Single and 1 3/4 Bowl With Drainer

Wash on one side, dry on the other. Our sinks with drainers makes life easy.



High quality composite material made from 80% quartz and 20% resin

Available in black and white

Features an elegant finish with a subtle sheen

Scratch, heat, impact, and stain resistant

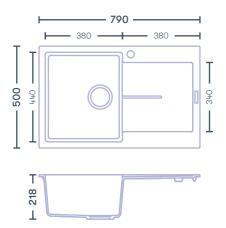
Can be installed inset

Matching basket waste included maximising the choice of tapware finish

Centre waste position



Freya Single Left Hand Bowl with Drainer 1 Taphole



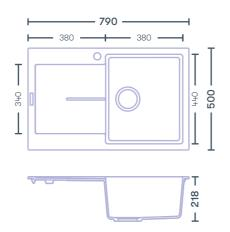
Single Drainer LHB 1 Taphole

790mm x 500mm

White: 2406977 Black: 2403132



Freya Single Right Hand Bowl with Drainer 1 Taphole



#### Single Drainer RHB 1 Taphole

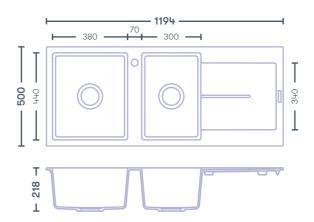
790mm x 500mm

White: 2406976 Black: 2403131





Freya 13/4 Left Hand Bowl with Drainer 1 Taphole



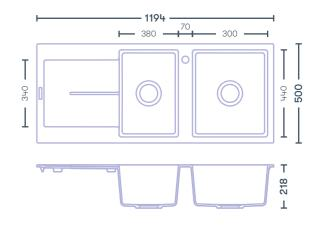
#### 1 3/4 Drainer LHB 1 Taphole

1194mm x 500mm

White: 2406979 Black: 2403134



Freya 13/4 Right Hand Bowl with Drainer 1 Taphole



#### 1 3/4 Drainer RHB 1 Taphole

**1194mm x 500mm** White: 2406978

Black: 2403133



# **Double Bowl**

Two bowls are better than one. Plenty of room for rinsing. Pots in one. Plates in the other.



High quality composite material made from 80% quartz and 20% resin

Available in black and white

Features an elegant finish with a subtle sheen Scratch, heat, impact, and stain resistant

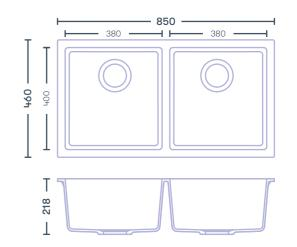
Can be installed inset or undermount

Matching basket waste included maximising the choice of tapware finish

Rear waste position creates space under the counter



Freya Double Bowl No Taphole



#### Double No Taphole

**850mm x 460mm** White: 2406975 Black: 2411007

Memo Accessories	Basket Waste	Remov- able Scrap Waste Basket	Small Chopping Board	Large Chopping Board	Wire Basket	Colander	Roller Mat	Hugo Drainer Tray	Drainer Tray
Compatibility									
Freya Round No Taphole	✓	✓	×	×	×	×	×	×	×
Freya Compact Single No Taphole	✓	✓	✓	×	×	✓	✓	×	✓
Freya Single No Taphole	✓	✓	✓	✓	✓	✓	✓	✓	<b>√</b>
Freya Single Extended No Taphole	✓	✓	✓	✓	✓	✓	✓	✓	<b>√</b>
Freya Mega Bowl No Taphole	✓	✓	✓	✓	✓	✓	✓	✓	<b>√</b>
Freya Double Bowl No Taphole	✓	✓	✓	✓	✓	✓	✓	✓	✓
Freya Single Drainer LHB 1 Taphole	✓	✓	×	×	✓	×	✓	×	×
Freya Single Drainer RHB 1 Taphole	✓	✓	×	×	✓	×	✓	×	×
Freya 1 ¾ Drainer LHB 1 Taphole	✓	✓	×	×	✓	×	✓	×	×
Freya 1 ¾ Drainer RHB 1 Taphole	✓	✓	×	×	✓	×	✓	×	×
Finishes			Wood	Wood				•	





#### Isla

# **Single Bowl**

Isla sinks are the perfect addition to any outdoor space.



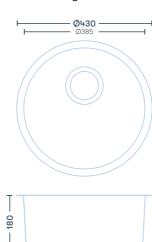
High quality Marine Grade Stainless Steel (316 Grade)
Can be installed inset or undermount
Rear waste position creates space under counter
Sound deadening pads for a quieter kitchen
0.9 gauge round bowl and 1.2mm gauge single bowl
Anti-condensation coating prevents moisture underneath



A compact circular design for when outdoor space is limited.



Isla Round Single Bowl

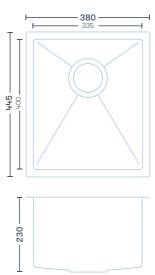




**430mm x 430mm** 2403116



Isla Single Bowl



Single No Taphole

**380mm x 445mm** 2403114

#### Isla

# **Extended Single Bowl**

This generously proportioned sink is made for outdoor entertaining on a grand scale.



High quality Marine Grade Stainless Steel (316 Grade)

Can be installed inset or undermount

Rear waste position creates space under counter

Sound deadening pads for a quieter kitchen

1.2mm gauge

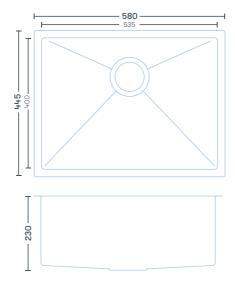
Anti-condensation coating prevents moisture underneath

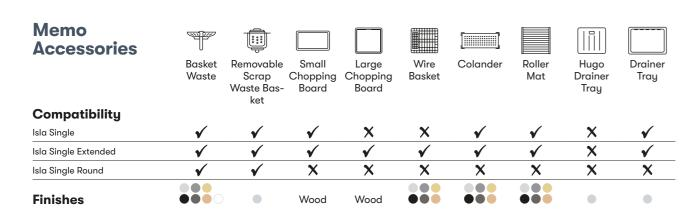


Isla Extended Single Bowl

#### Single Extended No Taphole

**580mm x 445mm** 2403115





#### Please note:

Memo accessories are not designed specifically for outdoor use but can be used to increase the functionality of your Isla sink.



# **Handy Helpers**

# LET'S SUPERCHARGE YOUR SINK

# Step 2 Mix and match

Our modular range allows you to combine accessories that extend the functionality of your sink.

#### Step 1

#### Choose your preferred accessories

Memo offers a range of cleverly designed accessories sized to work perfectly with our sink ranges. Along with looking great, they'll save you plenty of time in the kitchen when tackling those everyday tasks.



#### **Colanders**

Ideal for cleaning and draining fruit and vegetables directly over the sink.



#### Large Chopping Boards

Transform your sink into a useful prep area when chopping and dicing.



#### Small Chopping Boards

Convert a portion of your sink area into a convenient food prep space.



#### Roller Mats

Our flexible roller mats can extend your workspace or be used as a drainer.



#### Wire Baskets

A wire basket with in-built cutlery holder keeps everything organised and helps dry the dishes.



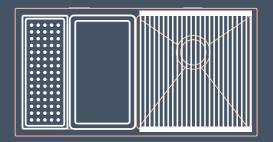
#### Drainer Trays

These trays are a perfect removable drainer option for our single, 1 3/4 & double bowl sinks.



#### **Small Sinks**

Combine a colander and chopping board for a seamlessly integrated work area with Zenna and Hugo.



#### Large Sinks

Create a multifunctional space by adding a colander, chopping board and roller mat.



#### Easy to clean plug holes

Keeping food scraps out of your plumbing is better for the environment and will protect your plumbing from blockages.



#### Basket Wastes

An easily removable basket waste for quickly cleaning up your sink.



#### Removable Scrap Waste Basket

Deep basket to trap food scraps with handle for easy removal.



# **Chopping Boards**

Memo chopping boards are crafted in solid oak and sealed for long life and hygiene.



Large Chopping Board

#### Large Chopping Board

406mm x 426mm 2409999 Solid Oak finish



Small Chopping Board

#### Small Chopping Board

215mm x 426mm 2409998 Solid Oak finish

# **Colanders**

Our colander range is available in five designer finishes that match our Zenna, Hugo, Harper, Freya and Isla sinks perfectly.





Colander Brass



Colander Bronze



Colander Nickel



Colander Gunmetal

# Colanders

170mm x 418mm 2404010, 2404011, 2404012, 2404013, 2404014







Please refer to the relevant compatibility chart to ensure your accessories match your chosen sink.



# Wire **Baskets**

Our wire baskets provide capacity for a large volume of dishes and come in seven finishes to match the Zenna and Hugo sinks. Please check compatibility chart to check which accessories work with your sink.

#### **Wire Baskets**

350mm x 380mm

2407010, 2407012, 2407011, 2407096, 2407095, 9512425







Available in stainless steel, nickel, brass,

Please refer to the relevant compatibility chart to ensure your accessories match your chosen sink.



Wire Basket Stainless Steel



Wire Basket Nickel



Wire Basket Brass



Wire Basket Bronze



Wire Basket Gunmetal



# 54

# Roller Mats

Memo roller mats offer complete versatility. They double as a work area or a strainer and then fold up for easy storage.

#### **Roller Mats**

420mm x 445mm

2407006, 2407008, 2407007, 2407094, 2407093, 9512426









Available in stainless steel, nickel, brass, gunmetal and bronze finishes.

Please refer to the relevant compatibility chart to ensure your accessories match your chosen sink.



Roller Mat Stainless Steel



Roller Mat Nickel



Roller Mat **Brass** 



Roller Mat **Bronze** 




Roller Mat Gunmetal



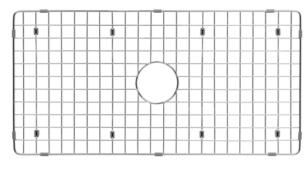
#### Harper

# **Sink Protector Grids**


Designed to fit perfectly in the bottom of our Harper sinks, these protector grids allow you to wash sharp items, utensils and pans without fear of scratching the sink base.



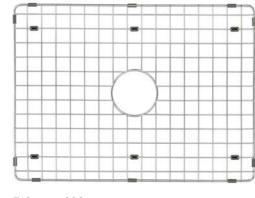
300mm x 370mm



680mm x 350mm



370mm x 370mm



510mm x 380mm

#### **Harper Sink Protector Grids**

300mm x 370mm 2407037

680mm x 350mm 2407040

370mm x 370mm 2407038

510mm x 380mm 2407039



Available in stainless steel

#### Harper

# **Butler Sink Chopping Board**

The Harper chopping board is made from compact laminate making it strong, durable and perfect for food prep.

#### **Harper Chopping Board**

249mm x 427mm 2407036



Harper Butler Chopping Board

# **Drainer Tray**

The Memo drainer tray enhances your sink's functionality and is easily removable.

Available in five designer finishes to match select Zenna, Hugo, Harper, Freya and Isla sinks.

#### **Drainer Tray**

418mm x 312mm 2404004, 2404005, 2404006, 2404007, 2404008









Available in stainless steel, nickel, brass, gunmetal and bronze finishes Please refer to the relevant compatibility chart to ensure your accessories match your chosen sink



Drainer Tray Stainless Steel



Drainer Tray Nickel



**Drainer Tray Brass** 



Drainer Tray Gunmetal



#### Hugo

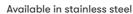
# **Drainer Tray**

The Hugo drainer tray is a practical and removable drainer solution. Please check compatibility charts for use with Hugo sinks.

#### **Drainer Tray**

427mm x 395mm 2402729







Hugo Drainer Tray Stainless Steel

# **Basket Wastes**

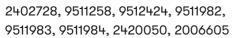
**Basket Wastes** 

Our easy clean basket wastes have been designed to provide fast drainage while keeping food debris out of your plumbing.

# Basket Waste Stainless Steel









Available in stainless steel, nickel, brass, black, gunmetal, bronze, matte black and matte white finishes

Matching coloured waste comes with sink

Please refer to the relevant compatibility chart to ensure your accessories match your chosen sink



Basket Waste Brass Basket Waste Black



Basket Waste Gunmetal

Basket Waste Bronze





Basket Waste Matte Black

Basket Waste Matte White

#### Removable Waste Scrap Basket

2407002

Available in stainless steel Sold separately

Please refer to the relevant compatibility chart to ensure your accessories match your chosen sink



Removable Waste Scrap Basket



# Memo Care Instructions





#### **Harper Fireclay Sinks**

Harper sinks are manufactured with high quality materials and tested to ensure performance and long life. Fireclay sinks are created by firing the clay at high temperatures so some visual distortion can occur. This is not a defect but can be seen to add to the natural beauty of the sink.

#### Cleaning

To keep your Harper sink in original condition, only clean with non-abrasive cleaners and a soft sponge.

#### **Water Stains**

Use a low concentration of vinegar to remove hard water stains. Rinse well after. Keeping the sink dry will avoid future water stains.

#### **General Stains**

Marks and stains caused by foods and liquids should be removed immediately with hot water and a gentle cleaning agent. Cleaners, such as Jif, can be used to remove tougher stains. For more stubborn stains, mix a water and detergent mixture in the sink overnight, scrub off any dirt and stains and rinse with water.

#### Note

Damage caused by improper treatment is not covered by the product warranty. Refer to warranty conditions for further information.

#### **Light Marks**

Metal cutlery and cooking utensils can leave marks on the surface. These can be removed by Bar Keeper's Friend or a similar cleaner.

#### **Scratches**

Fireclay is extremely durable and long lasting. However, if scratches and chips do occur, Cramer Repair Kit is recommended for minor damages to the sink.

#### **Do Not Use**

Fireclay sinks can withstand many chemical cleaning agents, however it can cause damage to the wastes and taps. Below is not advised.

- Steel wool, scourers or metal brush to sink.
- Harsh cleaners containing severe acidic or alkaline chemicals such as sodium hydroxide, sulphuric acid or hydrochloric acid.
- Toilet cleaners such as chlorinated cleansers or bleach of any type.

#### **Zenna Stainless Steel Nanoplated Sinks**

Zenna sinks are manufactured with high quality materials and tested to ensure performance and long life. Marks on Zenna Stainless Steel Nanoplated Sinks can occur over time from waterborne deposits clinging to the surface. To maintain the appearance of the finish, it's important to do a regular clean with non-abrasive cleaners.

#### **Maintenance**

Always keep the surface clean and do not allow dirt or grime to remain on the surface for extended periods.

#### **Brown Stains & Light Scratches**

A 3M Scotch-Brite cleaning cloth can be used by carefully rubbing up and down following the steel grain direction – not across the grain or in a circular motion. Diluted dishwashing liquid on a 3M Scotch-brite can also be used to remove stubborn brown stains. Thoroughly rinse with clean water and let dry to ensure no potential rust particles are left on the surface.

#### **Recommended Cleaner & Repellent**

We recommend Hillmark 'Steelkleen' to remove fingerprint smears, water spots, splatters and light brown staining. In addition, it will not affect the transparent film which repels new marks. It's available through Reece (Reece code 2029784).

#### Note

Damage caused by improper treatment is not covered by the product warranty. Refer to warranty conditions for further information. Open chemical containers can emit fumes that can have adverse effects to the stainless steel sink when kept underneath the sink.

#### **Do Not Use**

Do not use any of the following cleaners;

- Steel wool, scourers or a metal brush
- Scourers previously used on normal steel
- Harsh cleaners containing acidic or alkaline chemicals such as sodium hydroxide (drain cleaner) or hydrochloric acid.
- Toilet cleaners such as chlorinated cleaners or bleach of any time.
- Brick cleaners such as hydrochloric acid.
- Plastic scourers across the stainless steel grain.
- Use of laundry detergents, such as Vanish, are not recommended.

#### **Do Not Allow**

Salt, salty food or citric fruit juices to dry on the stainless steel surface. Always rinse off with clean water.

Memo Zenna PVD sinks are not recommended to be installed in laundries, due to potential exposure to bleaches and harsh chemicals.

# Memo Care Instructions





Memo Stainless Steel sinks are manufactured with high quality materials and tested to ensure performance and long life. Marks on stainless steel can occur over time from waterborne deposits clinging to the stainless steel surface. To maintain the appearance of the stainless steel finish, it's important to do a regular clean with non-abrasive cleaners.

#### Maintenance

Always keep the stainless steel surface clean and do not allow dirt or grime to remain on the surface for extended periods.

#### **Brown Stains & Light Scratches**

A 3M Scotch-Brite cleaning cloth can be used by carefully rubbing up and down following the steel grain direction – not across the grain or in a circular motion. Diluted dishwashing liquid on a 3M Scotch-brite can also be used to remove stubborn brown stains. Thoroughly rinse with clean water and let dry to ensure no potential rust particles are left on the surface.

#### Recommended Stainless Steel Cleaner & Repellent

We recommend Hillmark 'Steelkleen' to remove fingerprint smears, water spots, splatters and light brown staining. In addition, it will not affect the transparent film which repels new marks. It's available through Reece (Reece code 2029784).

#### Note

Damage caused by improper treatment is not covered by the product warranty. Refer to warranty conditions for further information. Open chemical containers can emit fumes that can have adverse effects to the stainless steel sink when kept underneath the sink.

#### Do Not Use

Do not use any of the following to clean stainless steel;

- · Steel wool, scourers or a metal brush
- Scourers previously used on normal steel
- Harsh cleaners containing acidic or alkaline chemicals such as sodium hydroxide (drain cleaner) or hydrochloric acid.
- Toilet cleaners such as chlorinated cleaners or bleach of any time.
- Brick cleaners such as hydrochloric acid.
- Plastic scourers across the stainless steel grain.

#### **Do Not Allow**

Salt, salty food or citric fruit juices to dry on the stainless steel surface. Always rinse off with clean water.



#### **Memo Granite Sinks**

Memo Granite sinks are manufactured with high quality materials and tested to ensure performance and long life. Granite sinks are made from a mix of quartz stone and acrylic resin that creates a tactile and hard-wearing surface.

#### **Maintenance**

To maintain original appearance, it is important to do a regular clean with non-abrasive cleaners and keep the sink dry when not in use.

Always keep the surface clean and do not allow dirt or grime to remain on the surface for extended periods to avoid marks and stains.

Do not use the sink as a cutting surface. Avoid placing hot pots, pans or other objects onto the surface of the sink. Use appropriate potholders such as a chopping board as a thermal barrier. Avoid placing or dropping heavy objects with sharp corners on the sink.

#### Cleaning

Rinse the sink after each use with warm water and non-abrasive cleaner. Always rinse well so gritty residue is not left in the sink.

#### Note

Damage caused by improper treatment is not covered by the product warranty. Refer to warranty conditions for further information.

# Marks and Stains from General Use

Marks and stains caused by foods and liquids needs to be removed immediately with hot water and gentle cleaning agent. Calcium residue can build up when the sink is used. Clean by soaking water and detergent mixture over the bottom of the sink, scrub off any dirt and stains, and finally rinse with water.

#### **Do Not Use**

- Steel wool, abrasive scourers or metal brush to clean the granite composite sink.
- Harsh cleaners containing severe acidic or alkaline chemicals such as sodium hydroxide, sulphuric acid or hydrochloric acid that will damage the surface.
- Chlorine based cleaners.
- Cleansers or bleach of any type.
- Use of laundry detergents, such as Vanish, are not suitable.

# Memo Warranty Information

#### Zenna

30 years domestic use, 12 months commercial warranty, 12 months spare parts and labour.

#### Hugo

30 years domestic use, 12 months commercial warranty, 12 months spare parts and labour.

#### Harper

30 years domestic use, 12 months spare parts and labour, 12 months commercial warranty.

#### Freya

30 years domestic use, 12 months commercial warranty, 12 months spare parts and labour.

#### Isla

30 years domestic use, 12 months spare parts and labour, 12 months commercial warranty.

#### Sia

15 years domestic use, 12 months commercial warranty, 12 months spare parts and labour.

#### Accessories

12 months replacement only.











Damage caused by any improper treatment is not covered by the product warranty. Refer to the warranty conditions on the Reece website for further information.



