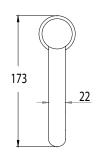
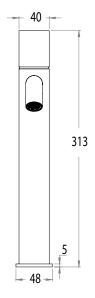


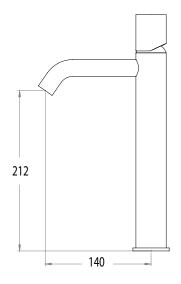
Milli Pure Extended Basin Mixer Curved Spout (5*)

SPECIFICATIONS	
Recommended Use	Domestic, Commercial, Hotel
Colour Variations	Chrome, Matte Black,
	Brushed Nickel, Brushed
	Gunmetal
Texture Variations	Cirque, Diamond, Linear
Recommended Pressure Range	300 - 500Kpa
Max Continuous Working Pressure	500Kpa
Max Continuous Working Temperature	65 deg. C
Suitable for Storage Tank Hot Water	Yes
Suitable for Continuous Flow Hot Water	Yes
Suitable for Gravity Feed Hot Water	No
WARRANTY	
Warranty - Domestic Use	15 Years
Spare Parts Labour	5 Years 1 Year















Dimensions are nominal measurements only.

Disclaimer: Products in this specification manual must by regulation be installed by licensed and registered trade people. The manufacturer/distributor reserves the right to vary specifications or delete models from their range without prior notification. Dimensions are nominal measurements only. Dimensions and set-outs listed are correct at time of publication however the manufacturer/distributor takes no responsibility for printing errors.