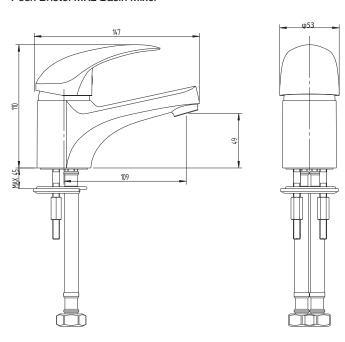


Posh Bristol MK2 Basin Mixers

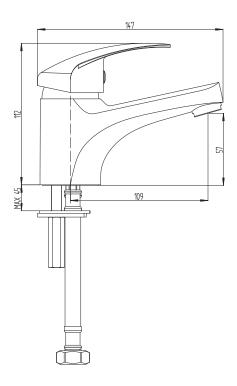
Posh Bristol MK2 Basin Mixer

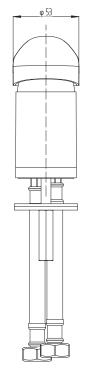






Posh Bristol MK2 Pressure Balancing Basin Mixer










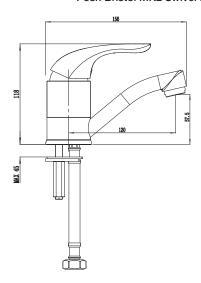


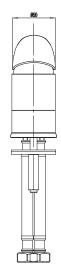




Posh Bristol MK2 Basin Mixers

Posh Bristol MK2 Swivel Basin Mixer

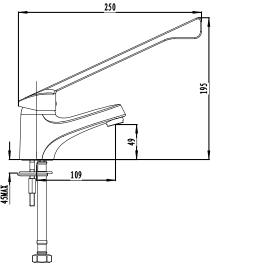








Posh Bristol MK2 Extended Lever Basin Mixer









SPECIFICATIONS	
Recommended use	Domestic, hotel and commercial
Colour availability	Chrome
Pressure rating	Maximum continuous operating pressure 1000kPa.
	For best performance and longer life we recommend 150-500kPa.
	Hot and cold water inlet pressure should be equal.
	Pressure Balancing Mixers Minimum operating pressure 50kPa
Temperature rating	Maximum continuous working temperature 80°C
Suitable Hot Water Units	Storage tank: Yes
	Continuous Flow: Yes
	Gravity Feed: Not recommended
Water Efficiency	4 Star

Flow Rate: 7.5 L/min

AS/NZS 3718

CLEANING RECOMMENDATIONS

We recommend the use of soapy water or approved cleaners.

This product should not be cleaned with abrasive materials.

Damage caused by any improper treatment is not covered by the product warranty - refer to Warranty document.





Standards