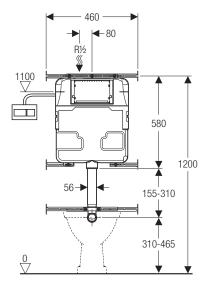
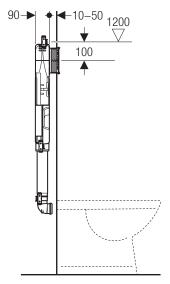
SIGMA75 PNEUMATIC CONCEALED CISTERN (BTW)





FEATURES		
15 year warranty	On the tank	
One Piece tank	High density, impact resistant blow moulded tank	
25 year spare parts availability guarantee	Serviceable for the life of your bathroom	
Swiss know how	130 year experience in every cistern	
Recommended use	Domestic or Commercial	

SPECIFICATIONS	
Installation type	In-Duct, In-Ceiling
WELS rating	4 Star
Pan type	BTW S or P Trap. Suits all major brands
Flush volume	4.5/3L adjustable to 6/3L
Standards	Watermark – AS1172.2
Operating Pressure	100-1000Kpa
Operation	Pneumatic – Remote

BUTTON OPTIONS 129 74

Sigma Pneumatic D/F Satin Sigma Pneumatic D/F Chrome

9504020 9504021

Remote buttons



Product code: 9504010

Note: Cistern cannot be serviced through button. Service access is required.

For wall hung pan, use chair bracket 1800906

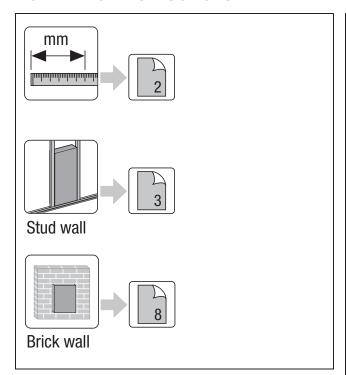


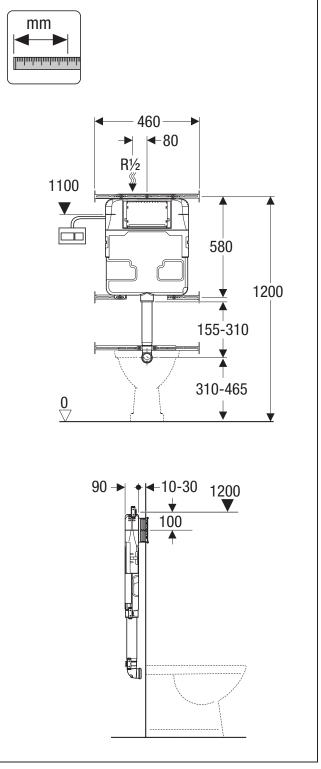






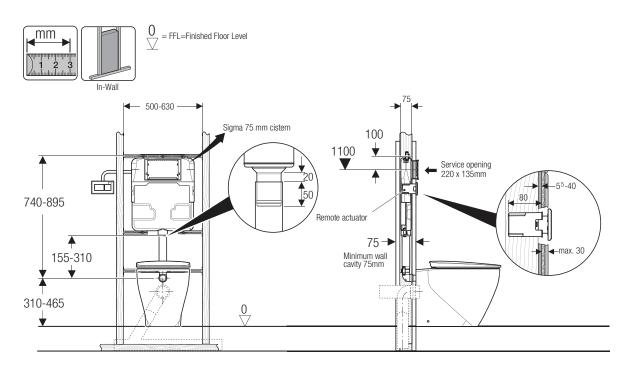
SIGMA75 PNEUMATIC CONCEALED CISTERN (BTW)

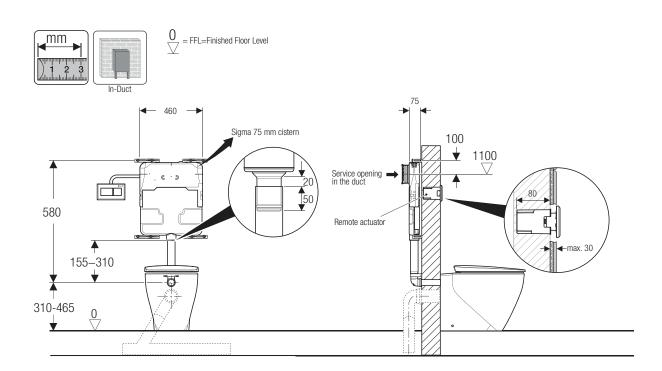






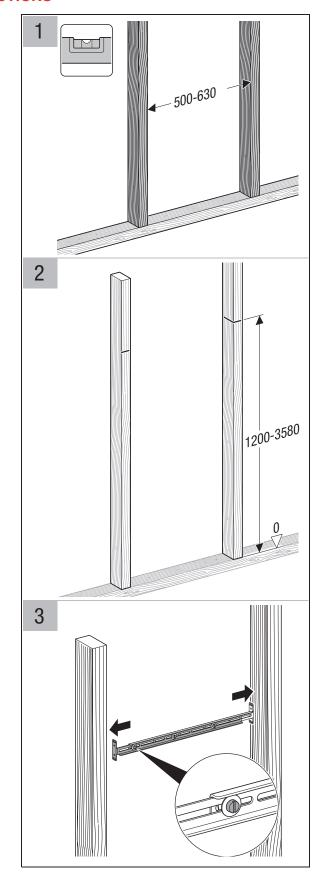
SIGMA75 PNEUMATIC CONCEALED CISTERN (BTW)







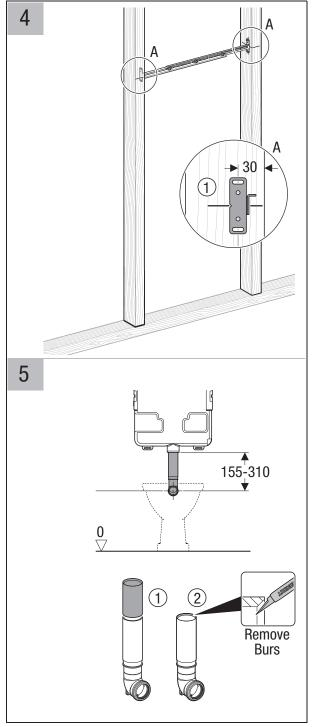
■ GEBERIT SIGMA75 PNEUMATIC CONCEALED CISTERN (BTW)

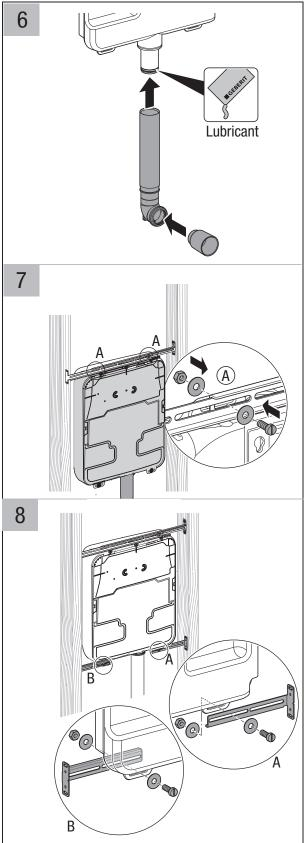




■ GEBERIT

SIGMA75 PNEUMATIC CONCEALED CISTERN (BTW)

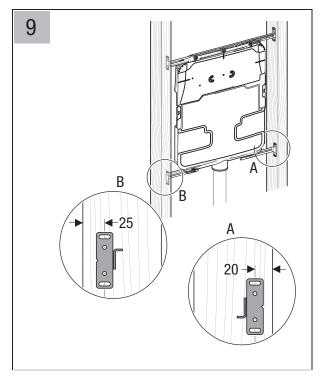


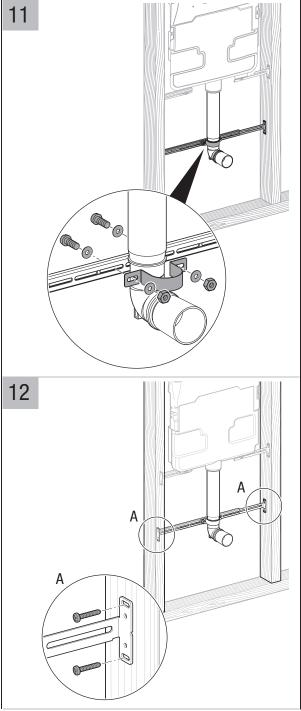






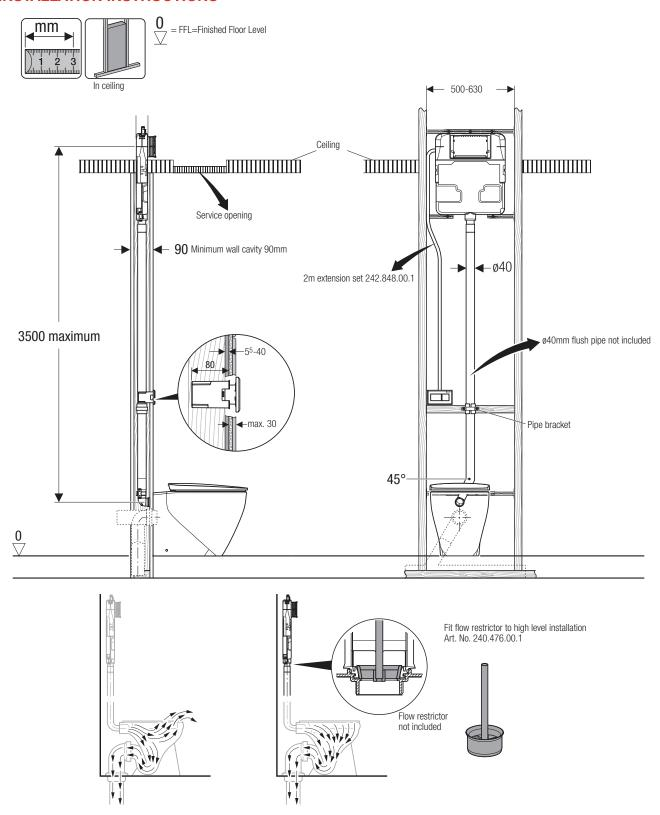
■ GEBERIT SIGMA75 PNEUMATIC CONCEALED CISTERN (BTW)





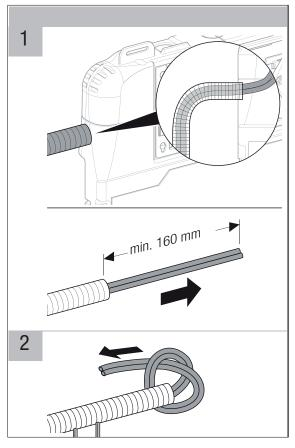


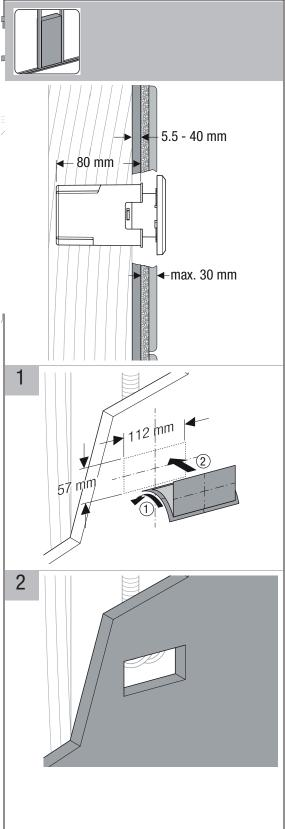
SIGMA75 PNEUMATIC CONCEALED CISTERN (BTW)





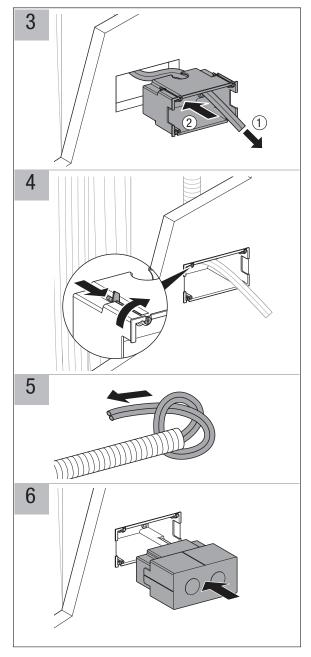
■ GEBERIT SIGMA75 PNEUMATIC CONCEALED CISTERN (BTW)

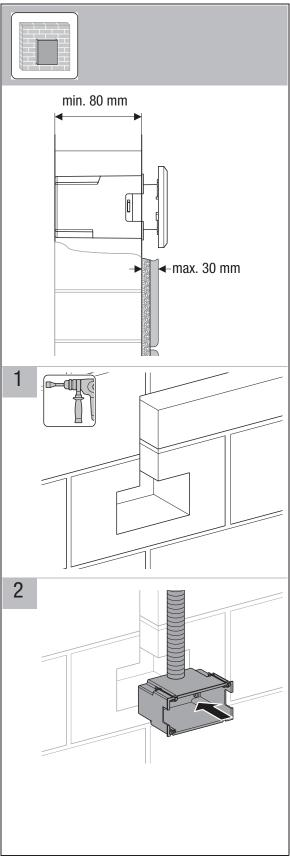






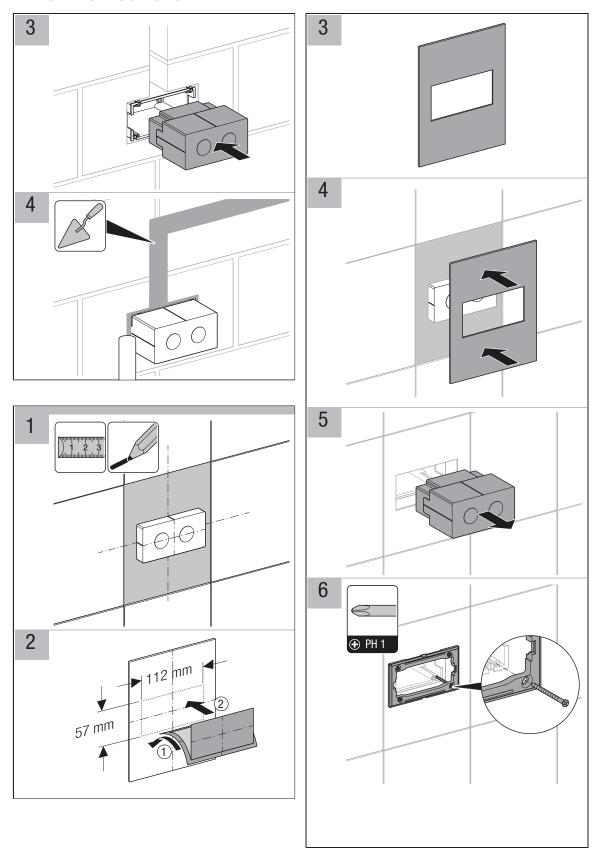
SIGMA75 PNEUMATIC CONCEALED CISTERN (BTW)





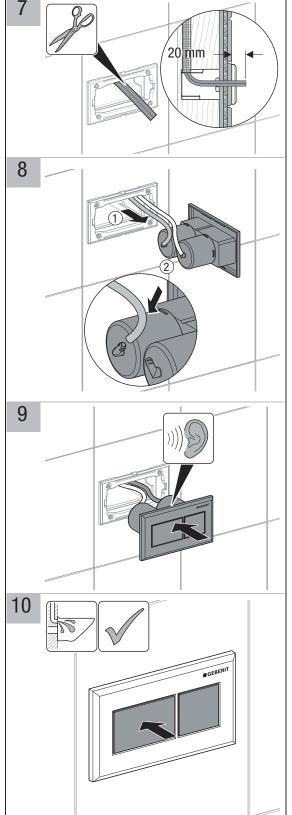


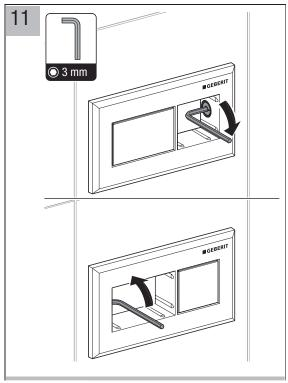
SIGMA75 PNEUMATIC CONCEALED CISTERN (BTW)

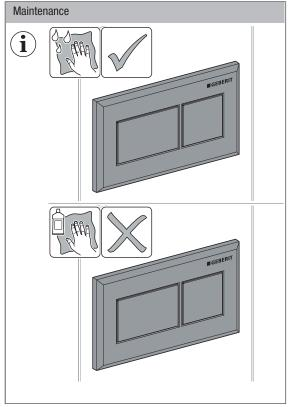




SIGMA75 PNEUMATIC CONCEALED CISTERN (BTW)



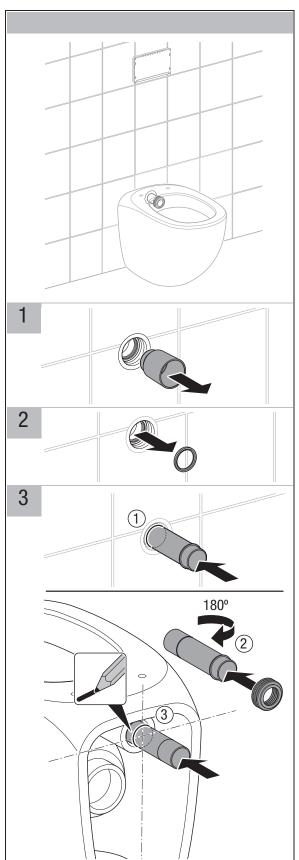


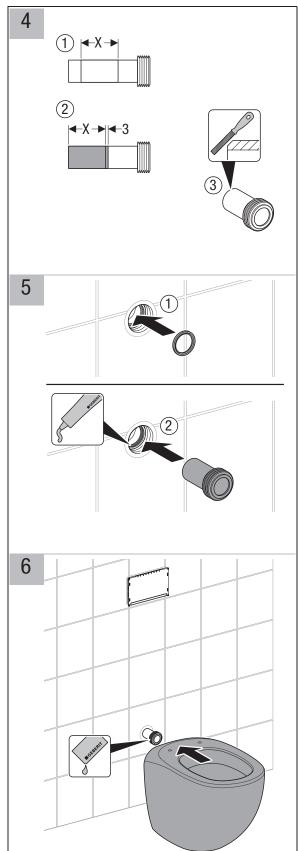






SIGMA75 PNEUMATIC CONCEALED CISTERN (BTW)









SIGMA75 PNEUMATIC CONCEALED CISTERN (BTW)

REECE PRODUCT QUALITY GUARANTEE

You have purchased a quality product from Reece Pty Ltd ABN 84 004 097 090 ("Reece"). This product is covered by a 15 year product warranty on the tank and push plate and a 3 year warranty on internal components including valves, electronic and pneumatic parts.

15 YEAR WARRANTY - DOMESTIC USE

This warranty covers faults in the product construction, material and assembly. Products which are within 15 years from the date of purchase, found upon inspection by an authorised Reece representative, to be defective in construction, material or assembly, will be repaired or exchanged with an equivalent product free of charge. Replaced items become Reece's property.

All replacement products will be available for collection without charge to the customer at the nearest Reece branch to the customer's location, or elsewhere as agreed between the customer and Reece.

LABOUR

The labour for the replacement of products to which this warranty applies will be supplied by Reece or relevant supplier using licensed plumbers engaged by Reece or relevant supplier within 1 year from the date of purchase.

Spare parts which are within 1 year from the date of purchase found upon inspection by an authorised Reece representative to be defective in construction, material or assembly, will be replaced free of charge.

WARRANTY CONDITIONS

This warranty will apply only under all of the following conditions:

- The item has been installed by a licensed plumber
- The item has been installed for and subjected to domestic residential use only
- Failure is due to a fault in the manufacture of the product
- Proof of purchase (including the date of purchase) is provided
- The installation of the product is in accordance with the instructions provided

This warranty does not cover products purchased as an ex-display without being fully checked and tested for sale by the manufacturer.

This warranty does not include faults caused by:

- Unsuitable or improper use
- Incorrect installation or installation not in accordance with the instructions provided
- Installation or part installation by the purchaser or any person other than a LICENSED PLUMBER
- Normal wear and tear
- Inadequate or complete lack of maintenance
- Chemical, electrochemical or electrical influences
- Harsh detergents or abrasive cleaners used on product finishes

1 YEAR WARRANTY - COMMERCIAL USE

'Commercial' use is all use other than for normal domestic residential purposes, including use in non-business places as in public buildings, schools, sports centres and in establishments that contain private bathrooms with high frequency of use by many individuals, such as hotels, motels, retirement villages and hospitals.

The Commercial warranty covers this product against manufacturing faults in the construction, material and assembly of both the finished products and any spare parts for a period of 1 year from the date of purchase. Products and spare parts which are found upon inspection by an authorised Reece representative to be defective in construction, material or assembly will be repaired or exchanged free of charge.

Replaced items become Reece's property. The labour for the replacement of products and spare parts to which this warranty applies will be supplied by Reece or relevant supplier using licensed plumbers engaged by Reece or relevant supplier.

The Warranty Conditions and exclusions which apply to the domestic use warranty also apply to this commercial warranty.

EXCLUSIONS

To the fullest extent permitted by law, Reece excludes all liability for damage or injury to any person, damage to any property, and any indirect consequential or other loss or damage.

CLAIM PROCEDURE

For all warranty queries customers are to contact the branch where the product was purchased. These details can be found on your purchase invoice. Our goods come with guarantees that cannot be excluded under the Australian Consumer Law. You are entitled to a replacement or refund for a major failure and for compensation for any other reasonably foreseeable loss or damage. You are also entitled to have the goods repaired or replaced if the goods fail to be of acceptable quality and the failure does not amount to a major failure.

APPLICATION GUIDE - BTW

CISTERN	Sigma75 9504008 BTW	Sigma75 Pneumatic 9504010	Sigma120 9504014	Geberit 150 U/C 9504012
	Mechanical	Pneumatic	Mechanical/Electronic/ Pneumatic	Mechanical/ Pneumatic
BUTTON	Sigma01 9504015 White 9504016 Chrome 9504017 Satin Chrome 9504018 Black	Sigma Pneumatic 9504020 Satin 9504020 Chrome	Sigma80 Electronic 9504022 Black Glass 9504023 Reflective Glass Sigma01 Range Sigma Pneumatic Range*	Sigma01 range Sigma Pneumatic*
INSTALLATION TYPE	In-Wall Service through the button	In-Duct In-Ceiling Service outside the bathroom	In-Wall, Pre-Wall Service in the bathroom * Service access required	Under counter, Pre-Wall *Service access required

