


Geberit Sigma80 Bluetooth Sensor Flush Access Plate Reflective

SPECIFICATIONS

Recommended Use	Private and semi-public areas
Suitable For	Geberit Sigma8 Back to Wall and Wall Hung Cisterns
Colour	Available in Black and Reflective glass
Nominal Voltage (V)	240 V AC
Mains Frequency (Hz)	50-60 Hz
Operating Voltage (V)	12 V DC
Power Consumption (W)	≤ 4 W
Power Consumption Standby (W)	0.15 W
Interval flush, adjustment range	1–168 h
Interval flush, factory setting	off
Interval flush time, adjustment range	1–200 s
Interval flush time, factory setting	5 s
Detection time, adjustment range	1–60 s
Detection time, factory setting	7 s
Operation	Automatic user detection via
WARRANTY	proximity sensor
Warranty - Domestic Use	15 Years
Warranty - Commercial Use	12 Months
Spare Parts & Labour	12 Months
Please refer to Warranty Page for full Terms and Conditions	

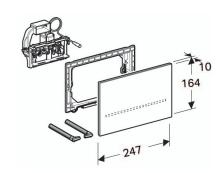
Characteristics

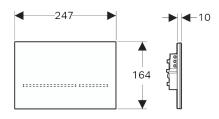
- Touchless flush actuation
- Automatic flush actuation can be activated
- Button illumination activated when approached
- · Button illumination can be set in five colours
- Orientation light can be activated
- Self-adjusting IR sensor
- Reliable IR distance detection
- · Adjustable interval flush
- Settings and operation with mobile device via integrated Bluetooth® interface
- · Compatible with Geberit Control App
- Easy maintenance and cleaning





1836003 Geberit SIGMA80 Bluetooth Sensor Flush Plate with Installation Set Reflective





Dimensions are nominal measurements only.

CLEANING RECOMMENDATIONS:

We recommend the use of soapy water or approved cleaners. This product should not be cleaned with abrasive materials. Damage caused by any improper treatment is not covered by the product warranty. Refer to Warranty Conditions

