

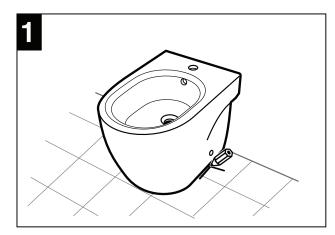
Roca Meridian Back to Wall Bidet

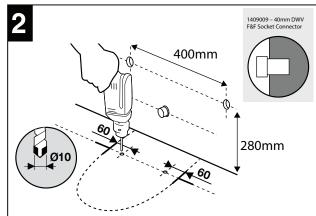
INSTALLATION INSTRUCTIONS

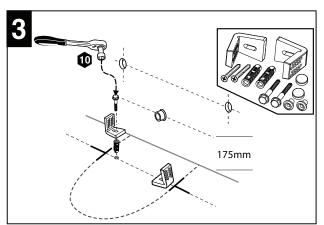
NOTE: It is recommended that a short trap is used for installation.

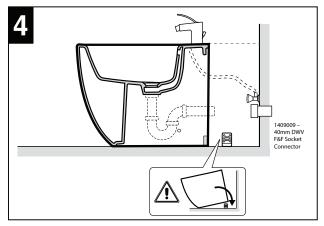
Waste setout measurement will depend on waste used.

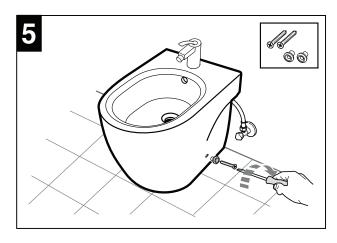
Cover is optional, if cover is used it MUST be installed before Bidet is fixed to the wall.

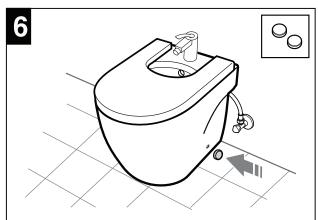












Plumbers, please ensure a copy of the installation instructions is left with the end user for future reference

