# KADO

## Kado Arc Timber Vanity - Kick



SPECIFICATIONS					
Recommended Use	Domestic, hotel and commercial.				
Vanity Top Material	Solid Timber (32mm) or Corian (12mm) Basin sold separately				
Vanlty Unit Material	Sustainably sourced solid timber(external), MDF MR E0 (Medium Density Fibreboard, Moisture Resistant, Rated Emission Level E0)(Internal)				
Vanity Colour	Australian Chestnut or Red Tulip Oak				
Basin	Basin sold separately				
Cabinet Interior	Woodgrain Moisture Resistant MDF				
Tap Hole availability	0, 1 or 3 Tap Holes (pending basin selection)				
Opening	Finger pull				
Drawers	Full extension soft close drawers				
Waste	Sold separately				
Fixing	Bolted/screwed to the wall by a licensed tradesperson - fixing not included				



To see the complete Rifco range go to www.reece.com.au/bathrooms

STANDARD SIZES	600	750	900	1200	1500 Single	1500 Double	1800 Single	1800 Double
Width (mm)	600	750	900	1200	1500	1500	1800	1800
Depth (mm)	460	460	460	460	460	460	460	460
Double Drawer Height (mm)	840	840	840	840	840	840	840	840
Number of Drawers (double height)	2	2	2	2	4	4	4	4
Basin configuration	Centre	Centre/ Offset	Centre/ Offset	Centre/ Offset	Centre/ Offset	Double	Centre/ Offset	Double



# KADO

## Kado Arc Timber Vanity - Kick

### SOLID TIMBER TOP (32MM) & VANITY FINISH (18MM)

These timbers have been sourced from sustainable managed forests that comply with the Australian Forestry



**Australian Chestnut** 




Red Tulip Oak

#### CORIAN® TOP (12MM)

The original solid surface made from acrylic & alumina.



Glacier White



**Everest** 



Artista Grey



Antarctica



Artista Canvas

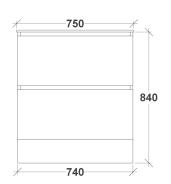


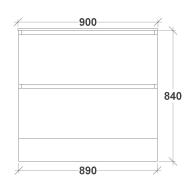
# KADO

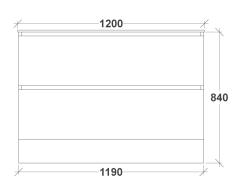
## Kado Arc Timber Vanity - Kick


### **FRONT VIEW**













### SIDE VIEW

