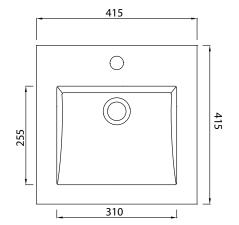
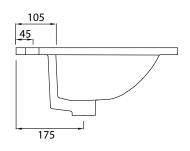


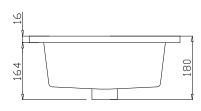
Kado Lux 415 Vanity Basin

INSTALLATION INSTRUCTIONS

- 1. Position the supplied cut out template onto the benchtop as desired and mark around.
- 2. Cut hole into benchtop according to the template size.
- 3. Fit selected tapware and waste to basin.
- 4. Apply waterproof sealant (not supplied) to the rim of the basin and to the benchtop.
- 5. Drop basin into hole in benchtop and press firmly all around to achieve good seal.
- 6. Remove surplus sealant.







Dimensions are nominal measurements only.

