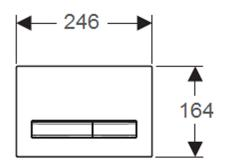
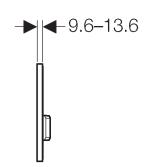
# GEBERIT

# SIGMA50 MECHANICAL BUTTON/ACCESS PLATE





Dimensions are nominal measurements only.

#### Mechanical Front press Service through the button

| SPECIFICATIONS      |  |  |
|---------------------|--|--|
| Recommended use     | Domestic, hotel and commercial         |  |
| Material            | Metal                                  |  |
| Colour Availability | Refer below for colour variations      |  |
| Application         | Dual-flush Access Plate                |  |
| Compatibility       | All Sigma Mechanical Cisterns          |  |
| Operation           | Mechanical Front press                 |  |
| Actuation Force     | < 20N                                  |  |
| Spare Parts         | Guarantee of availability for 25 years |  |
| Technical Support   | 1800 Geberit                           |  |



To see the complete GEBERIT range go to www.reece.com.au/bathrooms







9509309

| D/F   | Akril White             | 9509302 |
|-------|-------------------------|---------|
| D/F I | Brushed Gold Metallic   | 9509303 |
| D/F I | Matt Black Metallic     | 9509304 |
| D/F I | Brushed Nickel Metallic | 9509305 |
| D/F   | Gunmetal Metallic       | 9509306 |
| D/F   | Chrome                  | 9509307 |
| D/F I | Brushed Stainless Steel | 9509308 |
| D/F I | Matt Black              | 9509309 |
|       |                         |         |

#### **CLEANING INSTRUCTIONS**

You have selected a Geberit product with a high-grade surface. Please follow the cleaning instructions so that your Geberit product will give you many years of pleasure.

Never use aggressive cleaners that contain chlorine, are acidic, abrasive or corrosive. Only use water and a mild cleaning agent.

- 1. Clean the unit with a soft cloth soaked in water.
- 2. Dry with a soft cloth.

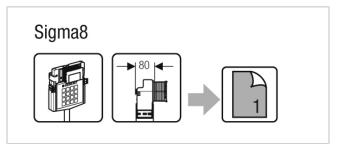
Damage caused by any improper treatment is not covered by the product warranty. Refer to warranty Conditions.

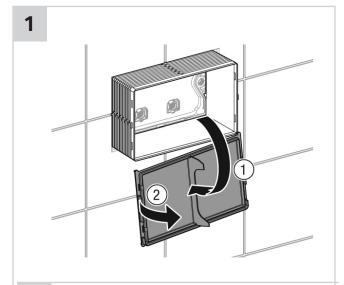


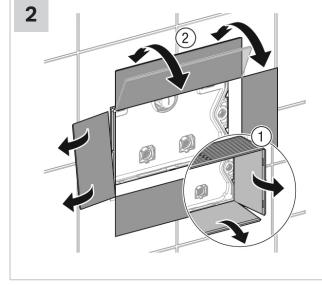


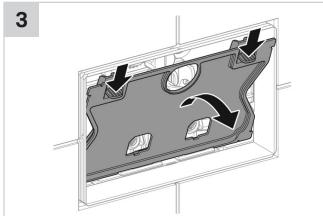
### ■ GEBERIT SIGMA50 MECHANICAL BUTTON/ACCESS PLATE

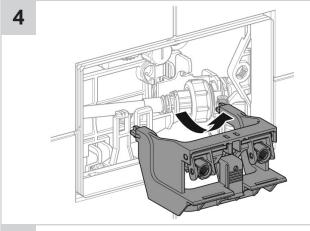
#### **INSTALLATION INSTRUCTIONS**

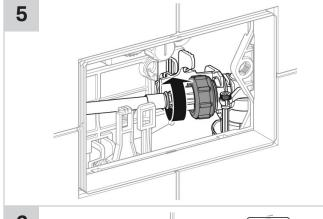


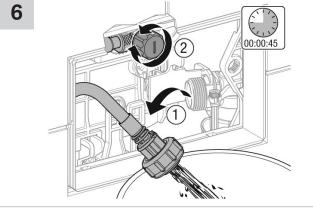










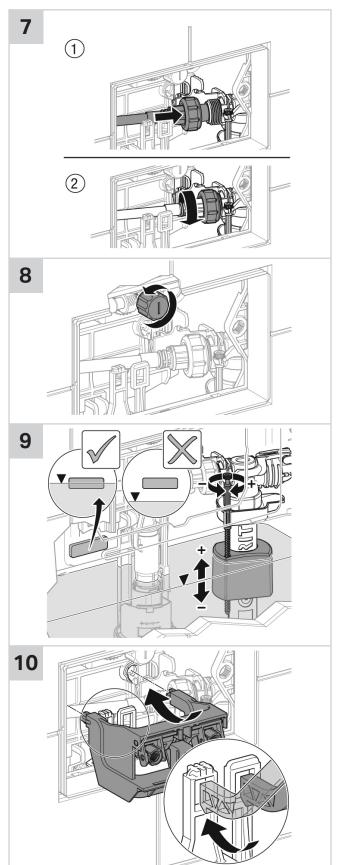


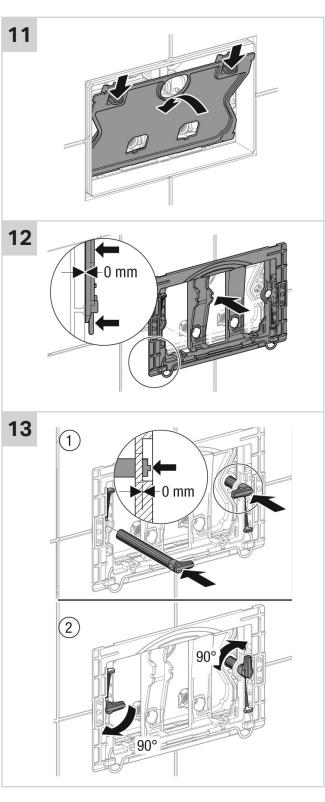


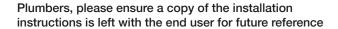


## ■ GEBERIT SIGMA50 MECHANICAL BUTTON/ACCESS PLATE

#### **INSTALLATION INSTRUCTIONS**











# SIGMA50 MECHANICAL BUTTON/ACCESS PLATE

#### **INSTALLATION INSTRUCTIONS**

