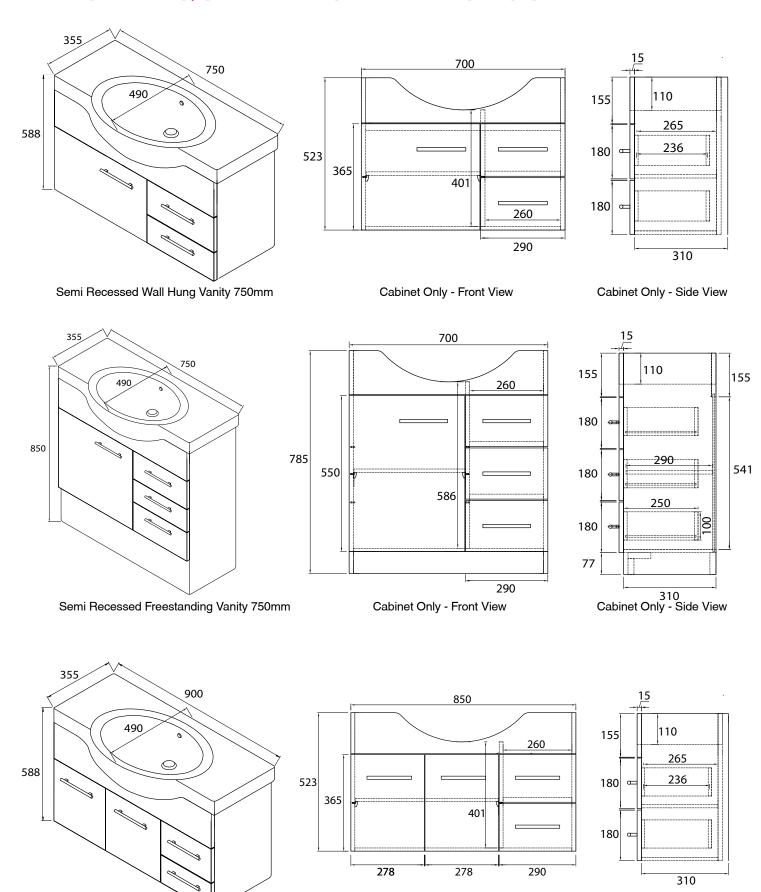
DOMINIQUE MKII SEMI RECESSED VANITY



Disclaimer: Products in this specification manual must by regulation be installed by licensed and registered trade people. The manufacturer/distributor reserves the right to vary specifications or delete models from their range without prior notification. Dimensions are nominal measurements only. Dimensions and set-outs listed are correct at time of publication however the manufacturer distributor takes no responsibility for printing errors.



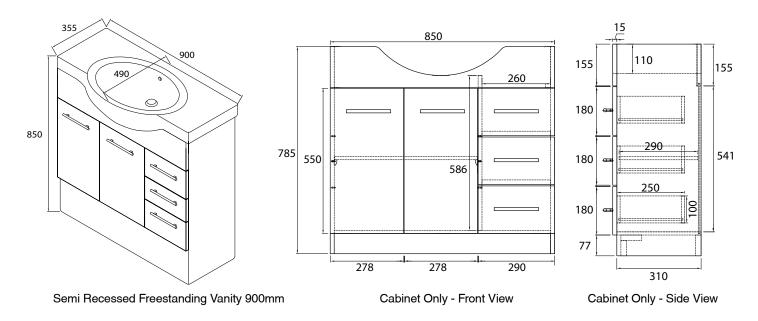
Cabinet Only - Front View



Cabinet Only - Side View

Semi Recessed Wall Hung Vanity 900mm

DOMINIQUE MKII SEMI RECESSED VANITY



Dimensions are nominal measurements only.

SPECIFICATIONS	
Recommended use	Domestic, hotel, and commercial
Basin material	Vitreous china
Cabinet material	MDF (2 Pac polyurethane)
Colour availability	White
Taphole option	1 or 3 Taphole
Capacity	750mm - 8.8 Litres
	900mm - 8.8 Litres
Integrated overflow	Yes
Plug and waste	32x40mm with overflow (not supplied)
Flxing	Top siliconed to cabinet, cabinet screwed
	back to wall



To see the complete Posh range go to www.reece.com.au/bathrooms

CLEANING RECOMMENDATIONS

We recommend the use of soapy water or approved cleaners.

This product should not be cleaned with abrasive materials.

Damage caused by any improper treatment is not covered by the product warranty- refer to Warranty Conditions.





DOMINIQUE MKII SEMI RECESSED VANITY

NOTE

Vanity unit must be installed by a qualified tradesman.

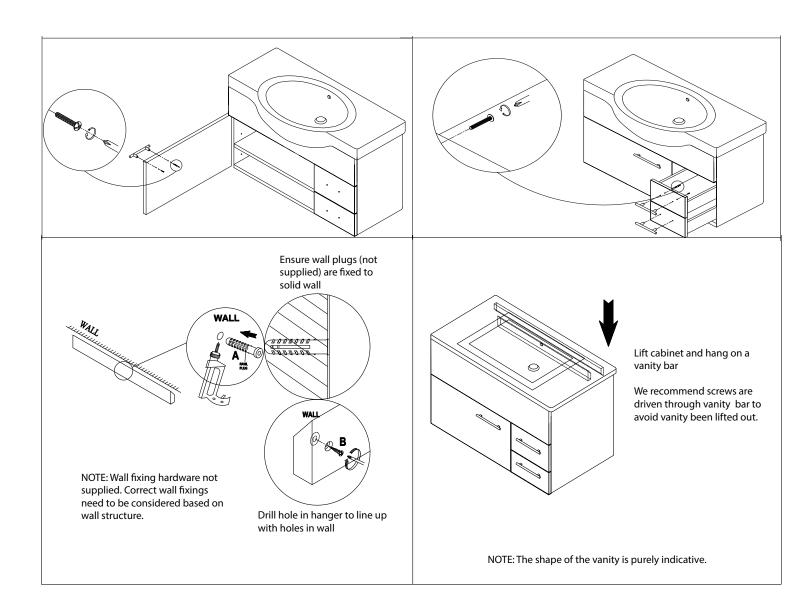
IMPORTANT

If fixing to timber framed walls or partitioning, care should be taken to properly reinforce wall.

Please check vanity unit for damage before installing. If there is damage, please notify Reece branch where the product was purchased to organise a replacment product. Installation of the vanity unit is deemed as accepting the condition of the vanity unit.

Wall Hung Vanity Installation Procedure

- 1. Ensure that wall is plumb.
- 2. Set up water inlet point and waste.







DOMINIQUE MKII SEMI RECESSED VANITY

NOTE

Vanity unit must be installed by a qualified tradesman.

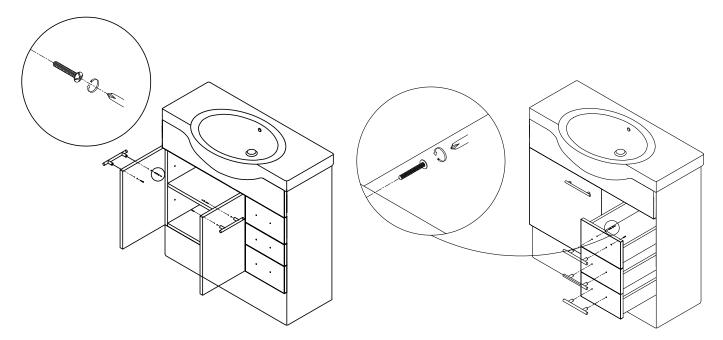
IMPORTANT

If fixing to timber framed walls or partitioning, care should be taken to properly reinforce wall.

Please check vanity unit for damage before installing. If there is damage, please notify Reece branch where the product was purchased to organise a replacment product. Installation of the vanity unit is deemed as accepting the condition of the vanity unit

Freestanding Vanity Installation Procedure

- 1. Ensure that wall is plumb and floor is level.
- 2. Set up water inlet point and waste.
- 3. Place vanity unit into position and secure to wall. Make minor adjustments to hanging clips and then fully tighten coach screws.
- 4. External edges where the unit meets the wall should be sealed using flexible sealant.



^{**}The shape of vanity is purely indicative.





DOMINIQUE MKII SEMI RECESSED VANITY

SPARE PARTS

Picture	Reece Code	Product Description
To 100 and 100	9506173	DOMINIQUE MKII VANITY DOORS - SUIT 900MM VANITY UNIT WITH KICK
	9506175	DOMINIQUE MKII VANITY DOORS - SUIT 900MM WALL HUNG VANITY UNIT
	9506177	DOMINIQUE MKII VANITY DOORS - SUIT 900MM SEMI RECESSED VANITY UNIT WITH KICK
LEFT & RIGHT HAND DOOR	9506178	DOMINIQUE MKII VANITY DOORS - SUIT 900MM SEMI RECESSED WALL HUNG VANITY
OF THE PARTY AND ADDRESS OF THE PARTY AND ADDR	9506174	DOMINIQUE MKII VANITY DOOR - SUIT 750MM VANITY UNIT WITH KICK
	9506176	DOMINIQUE MKII VANITY DOOR - SUIT 750MM WALL HUNG VANITY UNIT
	9506179	DOMINIQUE MKII VANITY DOOR - SUIT 750MM SEMI RECESSED VANITY WITH KICK
LEFT HAND DOOR ONLY	9506180	DOMINIQUE MKII VANITY DOOR - SUIT 750MM SEMI RECESSED WALL HUNG VANITY
	9506181	DOMINIQUE MKII VANITY DRAWER FRONT ONLY
1111	9506182	DOMINIQUE MKII VANITY DRAWER / DOOR HANDLE & BOLTS
2 x HINGES	9506183	DOMINIQUE MKII VANITY - CURVED DOOR HINGE (INNER)
2 x HINGES	9506184	DOMINIQUE MKII VANITY - STRAIGHT DOOR HINGE (OUTER)
A STATE OF THE PARTY OF THE PAR	9506185	DOMINIQUE MKII VANITY METAL DRAWER RUNNERS
Constitution of the second sec	9506186	DOMINIQUE MKII SEMI RECESSED VANITY METAL DRAWER RUNNERS



