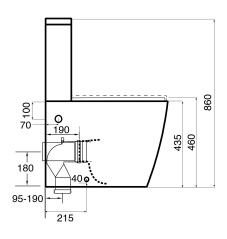


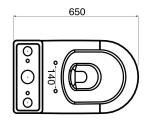
Kado Lux Close Coupled Back To Wall Rimless Overheight Bottom Inlet Toilet Suite with Soft Close Quick Release Seat (4 Star)

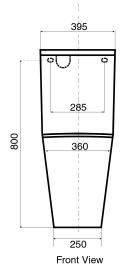
1805493

| SPECIFICATIONS | |
|-------------------------------|--|
| Recommended Use | Domestic, Hotel & Commercial |
| Pan Material | Vitreous China |
| Toilet Seat Material | Urea |
| Weight of Pan | 37 kg |
| Weight of Cistern | 15 kg |
| Water Inlet Position | Bottom Inlet |
| Toilet Seat | Soft Close Quick Release |
| Rim Configuration | Rimless |
| Outlet Type | P Trap/S Trap using conversion bend (supplied) |
| Pan Fixing | Screwed to the floor using brackets (supplied) and bedded with sealant |
| Inlet Valve Pressure Rating | 500 kPa |
| WARRANTY | |
| Warranty - Domestic Use | 10 Years |
| Spare Parts & Labour | 12 Months |
| Please refer to Warranty Page | for full Terms and Conditions |
| | |











Dimensions are nominal measurements only.

CLEANING RECOMMENDATIONS:

We recommend the use of soapy water or approved cleaners. This product should not be cleaned with abrasive materials. Damage caused by any improper treatment is not covered by the product warranty. Refer to Warranty Conditions

